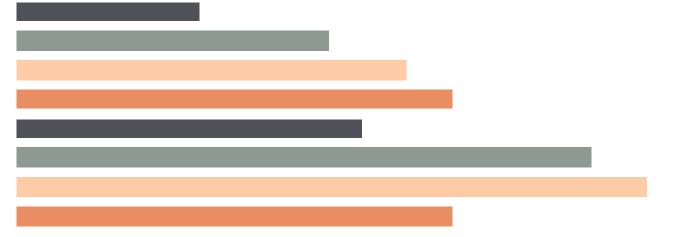


Caseload Statistics for





FSFARC

#### SUPREME COURT OF PENNSYLVANIA

ANDREA B. TUOMINEN COURT ADMINISTRATOR OF PENNSYLVANIA We are pleased to provide you with a copy of the 2023 County Caseload Display pages. They can also be viewed on the AOPC webpage at <u>www.pacourts.us</u> in the *News & Statistics* section under *Research & Statistics*.

Should you have any questions or comments, please do not hesitate to contact me at 717.231.3300.

Sincerely,

Sasanka Adikari, Ph.D. Data Scientist Department of Research and Statistics

# **Table of Contents**

CPCMS Criminal	Page 1
CPCMS Criminal - New Cases by Case Type	Page 2
Civil	Page 3
Civil - Docketed Cases Listed by Case Type	Page 4
Protection From Abuse	Page 5
Spousal & Child Support and Paternity	Page 6
Custody/Partial Custody/Visitation	Page 7
Divorce	Page 8
Juvenile Dependency - Active Dependent Inventory	Page 9
Juvenile Dependency - Adjudicated Dependent Inventory	Page 10
Juvenile Delinquency - Cases Pending Disposition	Page 11
Juvenile Delinquency - New Cases by Case Type	Page 12
Juvenile Delinquency - Formal Dispositions	Page 13
Juvenile Delinquency - Informal Dispositions	Page 14
Accounts	Page 15
Adoptions	Page 16
Relinquishments/Terminations	Page 17
Appointment of Guardians	Page 18
Jury Yield and Utilization	Page 19

2023 Population estimate: 39,519 Class of County: 6th No. of Common Pleas Court Judgeships: 2



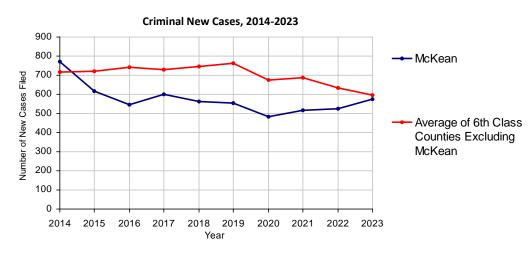
2023 Criminal	No. of Cases	
Cases Pending 1/1/2023	199	
New Cases Filed in 2023	577	
Reopened Cases	27	
Cases Available for Processing	803	
Processed by:		
Withdrawn/Dismissed	38	6.2%
Diversionary Disposition*	121	19.6%
Guilty Plea	410	66.5%
Non-Jury Trial	8	1.3%
Jury Trial	30	4.9%
Inactive	9	1.5%
Other	1	0.2%
Total Cases Processed	617	100.0%
Cases Pending 12/31/2023	186	

Age of Pending Cases as of 12/31/2023					
0-60 Days	86	46.2%			
61-120 Days	42	22.6%			
121-180 Days	18	9.7%			
181-240 Days	17	9.1%			
241-300 Days	7	3.8%			
301-360 Days	6	3.2%			
Over 360 Days	10	5.4%			
Total	186	100.0%			

Data provided by CPCMS

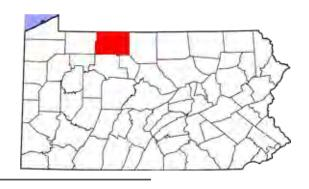
**Cases Awaiting Sentencing** 

\* Includes other diversionary programs such as Veterans Court.



68

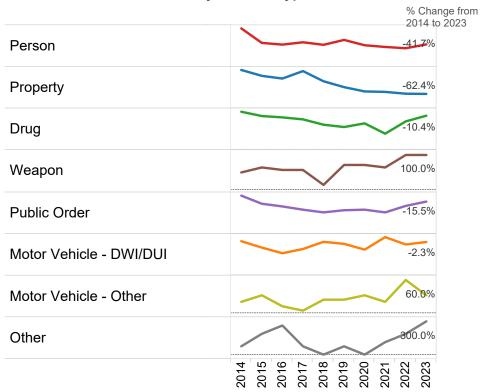
2023 Population: 39,519 Class of County: 6th No. of Common Pleas Judgeships: 2



#### 2023 Criminal - New Cases by Offense Type

Case Type	Felony	Misdemeanor	Summary	Total	
Person	51	54	0	105	18.2%
Property	32	30	2	64	11.1%
Drug	25	78	0	103	17.9%
Weapon	10	4	0	14	2.4%
Public Order	22	37	1	60	10.4%
Motor Vehicle - DWI/DUI	6	209	0	215	37.3%
Motor Vehicle - Other	2	5	1	8	1.4%
Other	6	2	0	8	1.4%
Total	154	419	4	577	100.0%
	26.7%	72.6%	0.7%	100.0%	

Data provided by CPCMS

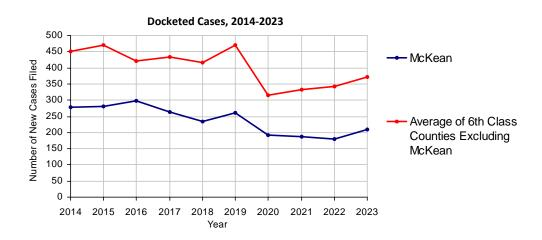


#### Criminal New Cases by Offense Type, 2014-2023

2023 Population estimate: 39,519 Class of County: 6th No. of Common Pleas Court Judgeships: 2



2023 Civil	<b>Civil Action</b>	Other	Total			
Cases Pending 1/1/2023	105	68	173			
Docketed Cases	112	98	210			
Arbitration Appeals	0	0	0		-	
Transferred In	0	0	0	Age of Pendin	-	S
Returned to Active	0	0	0	as of 12/31		
Cases Available for Processing	217	166	383	(Civil Action	Only)	
-				0-6 months	58	53.7%
Processed By:				7-12 months	16	<mark>14.8%</mark>
Default Judgments	51	51	102	13-18 months	15	13.9%
Cases Decided by Arbitration Boar	d 6	3	9	19-24 months	10	9.3%
Dispositive Motions	0	4	4	25-30 months	4	3.7%
Settlements	2	1	3	31-36 months	3	2.8%
Moved to Inactive Status	1	3	4	37-42 months	0	
Transferred/Withdrawn	0	2	2	43-48 months	0	
Dismissed/Discontinued	43	38	81	49-54 months	2	1.9%
Administrative Purge	0	0	0	55-60 months	0	
Other	5	7	12	61-66 months	0	
Jury Trial	1	0	1	67-72 months	0	
Non-Jury Trial	0	0	0	Over 72 months	0	
Total Cases Processed	109	109	218	Total	108	100.0%
Cases Pending 12/31/2023	108	57	165			



2023 Population estimate: 39,519 Class of County: 6th No. of Common Pleas Court Judgeships: 2



#### 2023 Civil - Docketed Cases Listed by Case Type

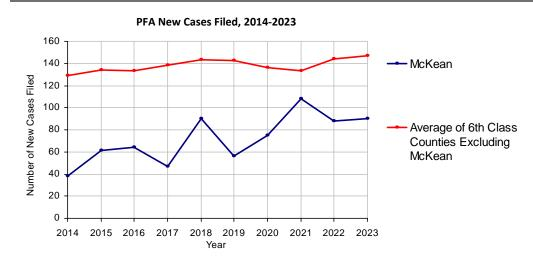
16	7.6%	REAL PROPERTY	76	36.2%
		Ejectment*	8	
0		Eminent Domain/Condemnation*	1	
0		Ground Rent	0	
9			0	
0		-	-	
3			51	
1				
0				
3				
0		Other*	1	
0		CIVIL APPEALS	7	3.3%
0		- Administrative Agencies		
0		Board of Assessment*	1	
0		Board of Elections*	0	
0		Dept. of Transportation*	6	
0		Zoning Board*	0	
		Statutory Appeal - Other*	0	
	1.9%	Other*	0	
0			45	<b>-</b> 40/
0			15	7.1%
4			0	
0			0	
92	43.8%		1	
			0	
1			0	
<mark>45</mark>			0	
41			-	
0				
0		Other	Э	
5		TOTAL DOCKETED CASES	210	100.0%
			2.0	
Class /	Action Suits:	0 MDJ Appeals:	1	4 6.7%
	0 9 0 3 1 0 3 0 0 0 0 0 0 0 0 0 0 0 0 0 0 0	0 9 0 3 1 0 3 <b>0</b> 0 0 0 0 0 0 0 0 0 0 0 0 0 0 0 0 0 0	0Eminent Domain/Condemnation*0Ground Rent9Landlord/Tenant Dispute0Mortgage Foreclosure: Residential* Commercial*1Commercial*0Partition of Real Property* Quiet Title*0Partition of Real Property* Quiet Title*0CIVIL APPEALS - Administrative Agencies0CIVIL APPEALS - Administrative Agencies0Dept. of Transportation*0Dept. of Transportation*0Zoning Board* Statutory Appeal - Other*0MISCELLANEOUS0Common Law/ Statutory Arbitration*1Restraining Order* Quiet Warranto*1Restraining Order* Other*0Other*	0Eminent Domain/Condemnation*10Ground Rent09Landlord/Tenant Dispute00Mortgage Foreclosure: Residential*51 Commercial*1Commercial*130Partition of Real Property*23Quiet Title*00Other*10CIVIL APPEALS70- Administrative Agencies0Board of Assessment*10Dept. of Transportation*60Other*00MISCELLANEOUS154Common Law/00Statutory Appeal - Other*00Mandamus*01Non-Domestic Relations Restraining Order*041Quo Warranto*00Other*55TOTAL DOCKETED CASES:210

\*Civil Other

2023 Population estimate: 39,519 Class of County: 6th No. of Common Pleas Court Judgeships: 2



2023 Protection From Abuse	No. of Petitions	;
Cases Pending 1/1/2023	45	
New Cases Filed in 2023	90	
Of these, Petitions Requesting Temporary Orders: 88 (97.8%) Temporary Orders DENIED: 2 (2.3%), Temporary Orders GRANTED: 86 (97.7%)		
Cases Available for Processing	135	
Processed By:		
Temporary Order DENIED After Ex Parte Hearing and No Evidentiary Hearing Scheduled	2	2.3%
Temporary Order DISMISSED After Evidentiary Hearing and No Final Order Entered	0	
Final Order DENIED After Evidentiary Hearing Before a Judge or a Judicial Officer	2	2.3%
Final Order GRANTED After Evidentiary Hearing Before a Judge or a Judicial Officer	52	59.8%
Plaintiff Did Not Appear For Evidentiary Hearing	13	14.9%
Final Order by STIPULATION OR AGREEMENT Between the Parties	6	6.9%
Petition WITHDRAWN by Plaintiff	11	12.6%
TRANSFERRED to Another Jurisdiction	0	
Other	1	1.1%
Cases Processed	87	100.0%
Cases Pending 12/31/2023	48	



Note. The average of 6th class counties for 2023 excludes Tioga County due to unavailable data.

2023 Population estimate: 39,519 Class of County: 6th No. of Common Pleas Court Judgeships: 2

2023 Spousal & Child Support	No. of Petitions	6
Cases Pending 1/1/2023	108	
New Cases Filed in 2023	315	
Dockets Transferred In (+)	2	
Dockets Transferred Out (-)	1	
Cases Available for Processing	424	
Processed By:		
Judge	5	1.4%
Intake Officer	104	28.7%
Hearing Officer	253	69.9%
Other	0	
Cases Processed	362	100.0%
Cases Pending 12/31/2023	62	

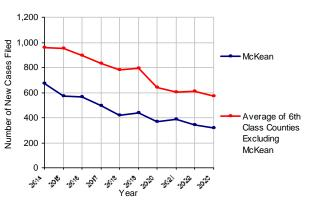
Data provided by PACSES

2023 Paternity	No. of Cases	
Acknowledgements Filed:		
Non-Domestic Relations Section	31	81.6%
During Conference	5	13.2%
Non-Stipulated (post genetic test)	0	
Pre-Trial Conference	2	5.3%
Total	38	100.0%
Established:		
Stipulated by Genetic Tests	7	21.9%
Default - Father Failed to Appear	6	18.8%
Adjudication by Court Proceeding	0	
Out of State	19	59.4%
Total	32	100.0%
Cases Pending 12/31/2023	6	

Data provided by PACSES

Pittsburgh Pittsburgh

Spousal & Child Support New Cases, 2014-2023



#### **DEFINITIONS:**

#### ACKNOWLEDGEMENTS FILED:

NON-DOMESTIC RELATIONS SECTION: The voluntary Acknowledgement of Paternity by the alleged father. DURING CONFERENCE: The alleged father signed the Acknowledgement of Paternity-Waiver of Trial (PE-010) at the initial child support conference.

NON-STIPULATED (POST GENETIC TEST): The alleged father signed the Acknowledgement of Paternity-Waiver of Trial after genetic tests were conducted and resulted in the alleged father being determined to be the biological father. PRE-TRIAL CONFERENCE: The alleged father signed the Acknowledgement of Paternity-Waiver of Trial at the pre-trial conference.

#### ESTABLISHED:

STIPULATED BY GENETIC TESTS: The alleged father requested genetic tests and signed a stipulation that if the test results had a 99% or higher probability of paternity then the alleged father would be stipulated as the biological father of the child.

DEFAULT - FATHER FAILED TO APPEAR: The alleged father failed to appear after being served for either a support conference, hearing, or genetic test and a default paternity order was entered by the court.

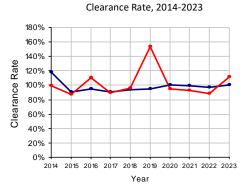
ADJUDICATION BY COURT PROCEEDING: The alleged father was determined to be the biological father of the child through a court proceeding.

OUT OF STATE: Paternity was established in another state, "Out of state only".

2023 Population Estimate: 39,519 Class of County: 6th No. of Common Pleas Court Judgeships: 2

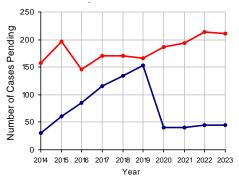


2023 Custody/Partial Custody/Visitation	No. of Petitions	
Cases Pending 1/1/2023	45	
New Cases Filed in 2023	138	
Cases Available for Processing	183	
Processed By:		
Judge	15	10.9%
Non-Judicial Officer	59	42.8%
Administrative Review/Purge	0	
Other	64	46.4%
Cases Processed	138	100.0%
Cases Pending 12/31/2023	45	

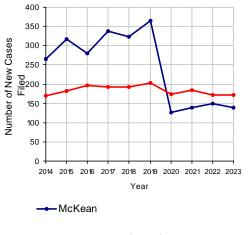


Note: Clearance Rate = Cases Processed / New Cases Filed

Cases Pending at the End of Year, 2014-2023



Custody/Partial Custody/Visitation New Cases Filed, 2014-2023



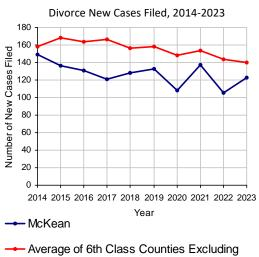
 Average of 6th Class Counties Excluding McKean

2023 Population estimate: 39,519 Class of County: 6th No. of Common Pleas Court Judgeships: 2



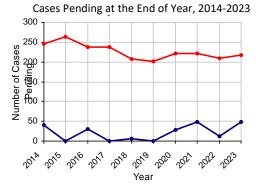
2023 Divorce	No. of Petitions	
Cases Pending 1/1/2023	45 (R)	
New Cases Filed in 2023	123	
Cases Available for Processing	168	
Processed By:		
Contested Before a Judge	0	
Contested Before a Non-Judicial Officer	4	3.4%
Uncontested	108	90.8%
Administrative Review/Purge	0	
Other	7	5.9%
Cases Processed	119	100.0%
Cases Pending 12/31/2023	49	

(R) - Revised



Clearance Rate, 2014-2023 160% 140% 120% 100% 80% 60% 40% 120% 20% 0% 2015 2014 2010 2017  $\mathcal{D}^{\mathbb{N}}\mathcal{D}^{\mathbb{N}}$   $\mathcal{D}^{\mathbb{N}}\mathcal{D}^{\mathbb{N}}$   $\mathcal{D}^{\mathbb{N}}\mathcal{D}^{\mathbb{N}}$   $\mathcal{D}^{\mathbb{N}}\mathcal{D}^{\mathbb{N}}$ 

Note: Clearance Rate = Cases Processed / New Cases Filed



McKean

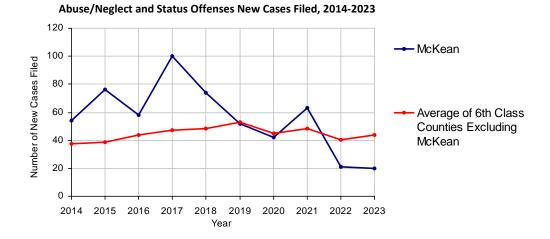
2023 Population estimate: 39,519 Class of County: 6th No. of Common Pleas Court Judgeships: 2



# 2023 Juvenile Dependency - Petitions Pending Adjudication

	Abuse/ Neglect	Status Offenses	Total
Cases Pending 1/1/2023	9	0	9
New Petitions Filed in 2023	19	1	20
Other	5	1	6
Total Petitions Available for Processing	33	2	35
Processed by:			
Adjudicated Dependent			
Judge	9	0	9
Juvenile Court Hearing Officer	18	2	20
Adjudicated NOT Dependent			
Judge	0	0	0
Juvenile Court Hearing Officer	0	0	0
Withdrawn/Dismissed/Inactive	2	0	2
Other	0	0	0
Total Petitions Processed	29	2	31
Cases Pending 12/31/2023	4	0	4

Data provided by CPCMS



2023 Population estimate: 39,519 Class of County: 6th No. of Common Pleas Court Judgeships: 2



#### 2023 Juvenile Dependency - Adjudicated Dependent Inventory

	Abuse/ Neglect		Status Offenses	i	Total	
Cases Pending 1/1/2023	63		2		65	
New Adjudicated Dependent Cases	27		2		29	
Other	0		0		0	
Total Adjudicated Dependent Cases	90		4		94	
Court Supervision Terminated:						
Family Reunification	9	25.0%	0		9	23.7%
Adoption	14	38.9%	0		14	36.8%
Placement with a Relative/Guardian	9	25.0%	1	50.0%	10	26.3%
Aged Out	2	5.6%	1	50.0%	3	7.9%
Other Permanency Outcomes*	2	5.6%	0		2	5.3%
Other**	0		0		0	
Total Adjudicated Dependent Cases Terminated	36	100.0%	2	100.0%	38	100.0%
Cases Pending 12/31/2023	54		2		56	

Data provided by CPCMS

\* Other Permanency Outcomes include: adjudicated delinquent, death due to natural causes, emancipation, permanent living arrangement, and parent has come forward.

\*\* Other includes cases where court supervision is terminated due to transfer out of jurisdiction, withdrawal and administrative closure.

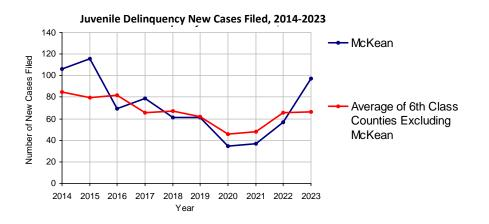
2023 Population estimate: 39,519 Class of County: 6th No. of Common Pleas Court Judgeships: 2



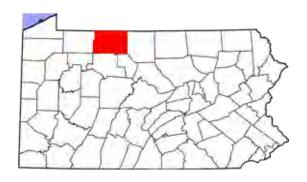
#### 2023 Juvenile Delinquency - Cases Pending Disposition

Begin Pending	28
New Cases	97
Consent Decree Revoked	1
Informal Adjustment Program Revoked	0
Alternative Program Revoked	0
Warrant Returned	0
Other	6
Total Cases Available for Disposition	132
Warrant Issued	0
Disposed by:	
Adjudicated Delinquent by a Judge	31
Adjudicated Delinquent by a Juvenile	
Court Hearing Officer	0
Consent Decree Entered	33
Informal Adjustment Program Entered	1
Warned and Counseled (Pre-Petition)	0
Dismissed/Withdrawn/Transferred	6
Transferred to Criminal Court	0
Other	4
Total Cases Disposed	75
End Pending	57

Data provided by CPCMS



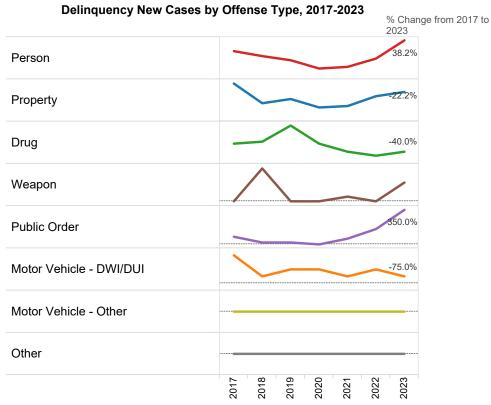
2023 Population: 39,519 Class of County: 6th No. of Common Pleas Judgeships: 2



#### 2023 Delinquency - New Cases by Offense Type

Case Type	Felony	Misdemeanor	Summary	Total	
Person	11	36	0	47	48.5%
Property	9	12	0	21	21.6%
Drug	0	6	0	6	6.2%
Weapon	0	4	0	4	4.1%
Public Order	6	12	0	18	18.6%
Motor Vehicle - DWI/DUI	0	1	0	1	1.0%
Motor Vehicle - Other	0	0	0	0	0.0%
Other	0	0	0	0	0.0%
Total	26	71	0	97	100.0%
	26.8%	73.2%	6.0%	100.0%	

Data provided by CPCMS





2023 Population estimate: 39,519 Class of County: 6th No. of Common Pleas Court Judgeships: 2



#### **2023 Juvenile Delinquency - Formal Dispositions**

Begin Pending	32
Adjudicated Delinquent by a Judge	31
Adjudicated Delinquent by a Juvenile Court Hearing Officer	0
Warrant Returned	0
Other	0
Total Adjudicated Delinquent Cases	63
Warrant Issued	1
Court Supervision Terminated:	
Conditions Satisfied	9
Compelling Reasons	0
Reached Age 21	0
Transferred to Another Juvenile Court	0
Other	2
Total Adjudicated Delinquent Cases Terminated	11
End Pending	51

(R) - Revised Data provided by CPCMS

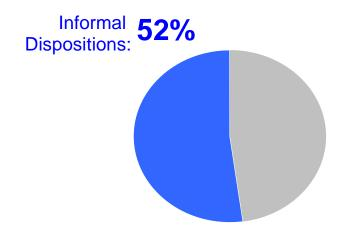
2023 Population estimate: 39,519 Class of County: 6th No. of Common Pleas Court Judgeships: 2



#### **2023 Juvenile Delinquency - Informal Dispositions**

Pending Consent Decrees	18
Pending Informal Adjustments	3
New Consent Decrees	33
New Informal Adjustments	1
Warrant Returned	0
Other	0
Cases Informally Disposed	55
Warrant Issued	0
Terminated by:	
Consent Decree Completed	22
Informal Adjustment Completed	1
Consent Decree Revoked	1
Informal Adjustment Program Revoked	0
Other	4
Total Informally Disposed Cases Terminated	28
End Pending	27

(R) - Revised Data provided by CPCMS

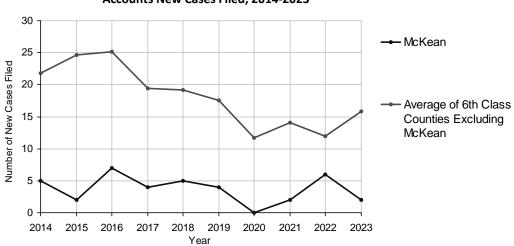


Delinquency Cases are disposed either formally, at a proceeding held before a judge or hearing officer, or informally without a proceeding. Informal dispositions include informal adjustments supervised by a juvenile probation officer; consent decrees agreed upon with the District Attorney after a petition is filed; or other prepetition process by the juvenile probation department.

2023 Population estimate: 39,519 Class of County: 6th No. of Common Pleas Court Judgeships: 2



2023 Accounts	No. of Cases	
Cases Pending 1/1/2023	4	
New Cases Filed in 2023	2	
Cases Available for Processing	6	
Processed By:		
Contested before a Judge	0	
Contested before a Non-Judicial Officer	0	
Uncontested	6	100.0%
Other	0	
Cases Processed	6	100.0%
Cases Pending 12/31/2023	0	

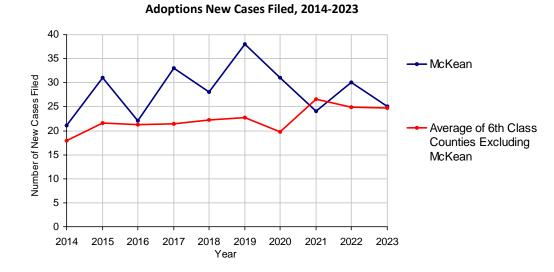


Accounts New Cases Filed, 2014-2023

2023 Population estimate: 39,519 Class of County: 6th No. of Common Pleas Court Judgeships: 2



2023 Adoptions		No. of Cases	
Cases Pending 1/1/2023		8	
New Cases Filed in 2023		25	
Cases Available for Processing		33	
Processed By:			
Contested before a Judge	Granted	0	
	Denied	0	
Uncontested	Granted	27	100.0%
	Denied	0	
Other		0	
Cases Processed		27	100.0%
Cases Pending 12/31/2023		6	

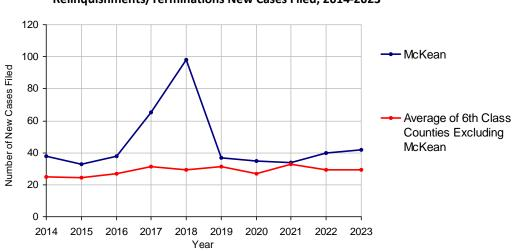


Last Modified: October 1, 2024

2023 Population estimate: 39,519 Class of County: 6th No. of Common Pleas Court Judgeships: 2



2023 Relinquishments/Terminations	No. of Cases	
Cases Pending 1/1/2023	10	
New Cases Filed in 2023	42	
Cases Available for Processing	52	
Processed By:		
Contested before a Judge	0	
Uncontested	39	100.0%
Other	0	
Cases Processed	39	100.0%
Cases Pending 12/31/2023	13	

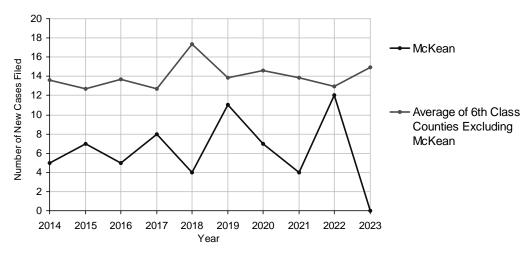


Relinquishments/Terminations New Cases Filed, 2014-2023

2023 Population estimate: 39,519 Class of County: 6th No. of Common Pleas Court Judgeships: 2



2023 Appointment of Guardians	No. of Cases	
Cases Pending 1/1/2023	3	
New Cases Filed in 2023	0	
Cases Available for Processing	3	
Processed By:		
Contested before a Judge	0	
Uncontested	1	100.0%
Other	0	
Cases Processed	1	100.0%
Cases Pending 12/31/2023	2	

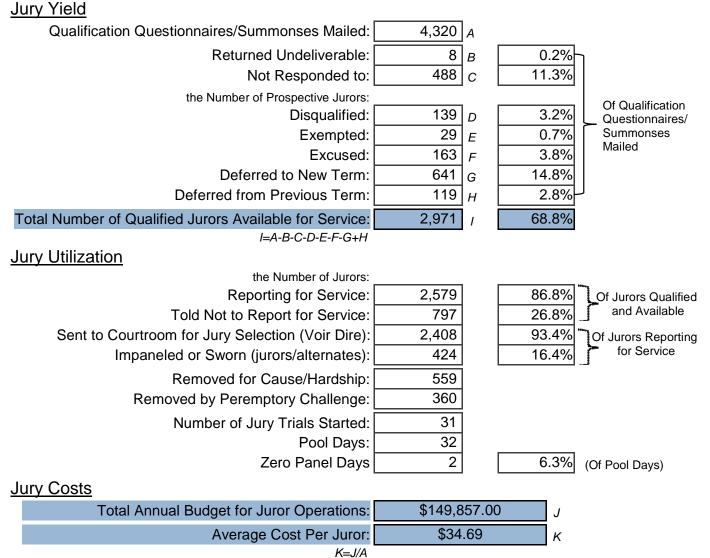


Appointment of Guardians New Cases Filed, 2014-2023

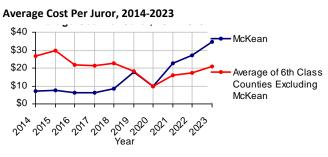
2023 Population estimate: 39,519 Class of County: 6th No. of Common Pleas Court Judgeships: 2



#### 2023 Jury Yield and Utilization







DEPARTMENT OF RESEARCH & STATISTICS

KIM NIEVES, PH.D. DIRECTOR

ANDREW GINDER, MPA ASSISTANT DIRECTOR

YAN LIU, M.S. SENIOR STATISTICAL ANALYST

SASANKA ADIKARI, PH.D DATA SCIENTIST

AMANDA PEREIRA RESEARCH ASSISTANT