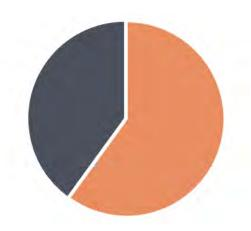
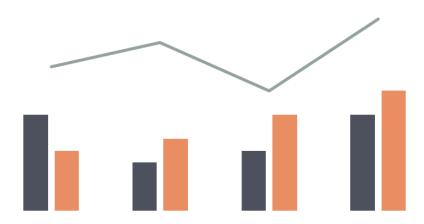
2023 Monroe Court of Common Pleas Caseload Statistics for







We are pleased to provide you with a copy of the 2023 County Caseload Display pages. They can also be viewed on the AOPC webpage at www.pacourts.us in the *News & Statistics* section under *Research & Statistics*.

Should you have any questions or comments, please do not hesitate to contact me at 717.231.3300.

Sincerely,

Sasanka Adikari, Ph.D.

Data Scientist

Department of Research and Statistics


Table of Contents

CPCMS Criminal	Page 1
CPCMS Criminal - New Cases by Case Type	Page 2
Civil	Page 3
Civil - Docketed Cases Listed by Case Type	Page 4
Protection From Abuse	Page 5
Spousal & Child Support and Paternity	Page 6
Custody/Partial Custody/Visitation	Page 7
Divorce	Page 8
Juvenile Dependency - Active Dependent Inventory	Page 9
Juvenile Dependency - Adjudicated Dependent Inventory	Page 10
Juvenile Delinquency - Cases Pending Disposition	Page 11
Juvenile Delinquency - New Cases by Case Type	Page 12
Juvenile Delinquency - Formal Dispositions	Page 13
Juvenile Delinquency - Informal Dispositions	Page 14
Accounts	Page 15
Adoptions	Page 16
Relinquishments/Terminations	Page 17
Appointment of Guardians	Page 18
Jury Yield and Utilization	Page 19

2023 Population estimate: 166,053

Class of County: 4th

No. of Common Pleas Court Judgeships: 7



Age of Pend as of 12/3	Ŭ	8
0-60 Days	316	21.9%
61-120 Days	330	22.9%
121-180 Days	276	19.1%
181-240 Days	150	10.4%
241-300 Days	103	7.1%
301-360 Days	76	5.3%
Over 360 Days	192	13.3%

1,443

100.0%

Total

Data provided by CPCMS

Total Cases Processed

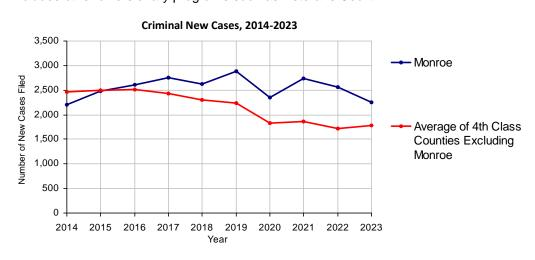
Cases Pending 12/31/2023

Cases Awaiting Sentencing

Inactive

Other

^{*} Includes other diversionary programs such as Veterans Court.



8.5%

0.4%

228

12

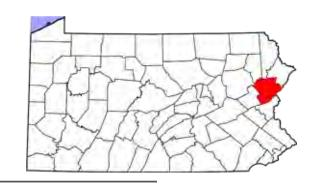
1,443

297

2,670 100.0%

2023 Population: 166,053 Class of County: 4th

No. of Common Pleas Judgeships: 7

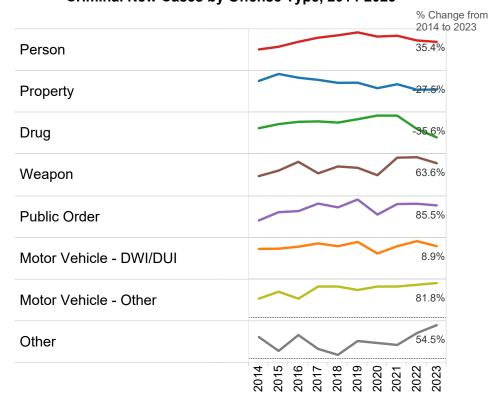


2023 Criminal - New Cases by Offense Type

Case Type	Felony	Misdemeanor	Summary	Total	
Person	185	159	0	344	15.3%
Property	175	166	4	345	15.3%
Drug	89	162	0	251	11.1%
Weapon	59	13	0	72	3.2%
Public Order	82	134	1	217	9.6%
Motor Vehicle - DWI/DUI	57	932	0	989	43.9%
Motor Vehicle - Other	4	16	0	20	0.9%
Other	13	0	4	17	0.8%
Total	664	1,582	9	2,255	100.0%
	29.4%	70.2%	0.4%	100.0%	

Data provided by CPCMS

Criminal New Cases by Offense Type, 2014-2023



Last Modified: August 16, 2024

2023 Population estimate: 166,053

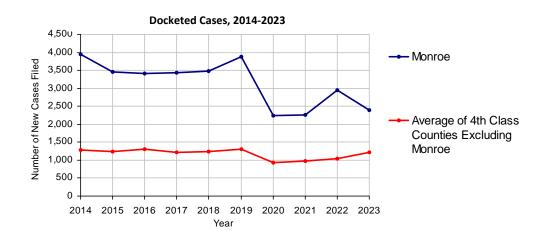
Class of County: 4th

No. of Common Pleas Court Judgeships: 7



2023 Civil	Civil Action	Other	Total		
Cases Pending 1/1/2023	1,896	6,331	8,227 (R	()	
Docketed Cases	1,388	1,009	2,397		
Arbitration Appeals	25	5	30	A (D !!	
Transferred In	1	0	1	Age of Pendir	•
Returned to Active	4	49	53	as of 12/31	
Cases Available for Processing	3,314	7,394	10,708	(Civil Action	n Only)
_	-,-	,	.,	0-6 months	0
Processed By:				7-12 months	0
Default Judgments	379	501	880	13-18 months	0
Cases Decided by Arbitration Boar	d 107	30	137	19-24 months	0
Dispositive Motions	8	16	24	25-30 months	0
Settlements	27	74	101	31-36 months	0
Moved to Inactive Status	0	0	0	37-42 months	0
Transferred/Withdrawn	18	4	22	43-48 months	0
Dismissed/Discontinued	578	366	944	49-54 months	0
Administrative Purge	176	532	708	55-60 months	0
Other	80	53	133	61-66 months	0
Jury Trial	6	0	6	67-72 months	0
Non-Jury Trial	4	4	8	Over 72 months	0
Total Cases Processed	1,383	1,580	2,963	Total	0 100.0%
Cases Pending 12/31/2023	1,931	5,814	7,745		

(R) - Revised



2023 Population estimate: 166,053

Class of County: 4th

No. of Common Pleas Court Judgeships: 7



2023 Civil - Docketed Cases Listed by Case Type

TORT	328	13.7%	REAL F	PROPERT	Υ	589	24.6%
(does not include mass tort)			Ejectme	nt*		39	
Intentional	34		Eminent	Domain/C	ondemnation*	10	
Malicious Prosecution	1		Ground	Rent		0	
Motor Vehicle	179			d/Tenant D	ispute	47	
Nuisance	0			e Foreclos		• •	
Premise Liability	69			Residential		371	
Product Liability	8			Commercia		14	
Slander/Libel/Defamation	2			of Real P		12	
Other	35		Quiet Ti		oporty	33	
MASS TORT	3	0.1%	Other*			63	
Asbestos	0		CIVII A	PPEALS		228	9.5%
Tobacco	0				e Agencies		
Toxic Tort - DES	0			f Assessm	•	48	
Toxic Tort - Implant	0			Elections		2	
Toxic Waste	0			Transport		84	
Other	3		Zoning I	-		9	
DD 0550010NAL LIADULTY				y Appeal -	Other*	3	
PROFESSIONAL LIABILITY	7	0.3%	Other*	, 11		82	
Dental	0		MICOE	LANGO	10		
Legal	2			LLANEOU	JS	239	10.0%
Medical Malpractice	3		Commo				
Other	2			tutory Arb		0	
CONTRACT	1,003	41.8%		ory Judgm	ent*	12	
(does not include judgments)	1,000	41.070	Mandam		_	1	
Buyer Plaintiff	16			mestic Rel			
Debt Collection: Credit Card	588			estraining (Order*	1	
Debt Collection: Other	274		Quo Wa			0	
Employment Dispute:Discrimination	34		Replevir	۱*		22	
Employment Dispute: Other	0		Other*			203	
Other	91						
Of the Docketed Cases:			TOTAL	DOCKETE	D CASES:	2,397	100.0%
Pro Se Filings: 112 4.7%	Class	Action Suits:	4	0.2%	MDJ Appeals:	15	5 6.5%

*Civil Other

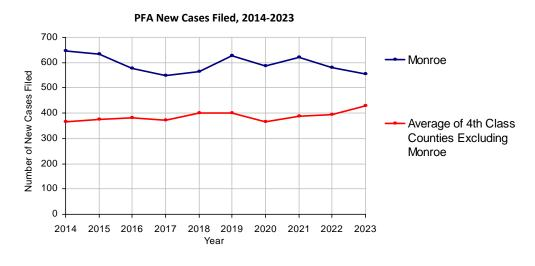
2023 Population estimate: 166,053

Class of County: 4th

No. of Common Pleas Court Judgeships: 7



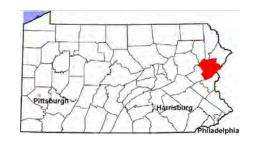
2023 Protection From Abuse	No. of Petitions	•
Cases Pending 1/1/2023	45	
New Cases Filed in 2023	556	
Of these, Petitions Requesting Temporary Orders: 556 (100.0%)		
Temporary Orders DENIED: 72 (12.9%), Temporary Orders GRANTED: 484 (87.1%)		
Cases Available for Processing	601	
Processed By:		
Temporary Order DENIED After Ex Parte Hearing and No Evidentiary Hearing Scheduled	6	1.1%
Temporary Order DISMISSED After Evidentiary Hearing and No Final Order Entered	0	
Final Order DENIED After Evidentiary Hearing Before a Judge or a Judicial Officer	55	9.6%
Final Order GRANTED After Evidentiary Hearing Before a Judge or a Judicial Officer	86	15.1%
Plaintiff Did Not Appear For Evidentiary Hearing	133	23.3%
Final Order by STIPULATION OR AGREEMENT Between the Parties	200	35.1%
Petition WITHDRAWN by Plaintiff	90	15.8%
TRANSFERRED to Another Jurisdiction	0	
Other	0	
Cases Processed	570	100.0%
Cases Pending 12/31/2023	31	



2023 Population estimate: 166,053

Class of County: 4th

No. of Common Pleas Court Judgeships: 7



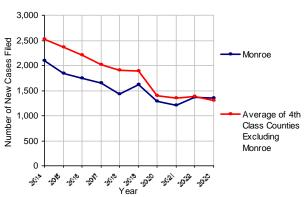
2023 Spousal & Child Support	No. of Petitions	5
Cases Pending 1/1/2023	551	
New Cases Filed in 2023	1,349	
Dockets Transferred In (+)	26	
Dockets Transferred Out (-)	21	
Cases Available for Processing	1,905	
Processed By:		
Judge	1	0.1%
Intake Officer	1,332	92.7%
Hearing Officer	104	7.2%
Other	0	
Cases Processed	1,437	100.0%
Cases Pending 12/31/2023	468	

Data provided by PACSES

2023 Paternity	No. of Cases	
Acknowledgements Filed:		
Non-Domestic Relations Section	141	94.6%
During Conference	3	2.0%
Non-Stipulated (post genetic test)	0	
Pre-Trial Conference	5	3.4%
Total	149	100.0%
Established:		
Stipulated by Genetic Tests	14	9.0%
Default - Father Failed to Appear	14	9.0%
Adjudication by Court Proceeding	0	
Out of State	127	81.9%
Total	155	100.0%
Cases Pending 12/31/2023	62	

Data provided by PACSES





DEFINITIONS:

ACKNOWLEDGEMENTS FILED:

NON-DOMESTIC RELATIONS SECTION: The voluntary Acknowledgement of Paternity by the alleged father. DURING CONFERENCE: The alleged father signed the Acknowledgement of Paternity-Waiver of Trial (PE-010) at the initial child support conference.

NON-STIPULATED (POST GENETIC TEST): The alleged father signed the Acknowledgement of Paternity-Waiver of Trial after genetic tests were conducted and resulted in the alleged father being determined to be the biological father. PRE-TRIAL CONFERENCE: The alleged father signed the Acknowledgement of Paternity-Waiver of Trial at the pre-trial conference.

ESTABLISHED:

STIPULATED BY GENETIC TESTS: The alleged father requested genetic tests and signed a stipulation that if the test results had a 99% or higher probability of paternity then the alleged father would be stipulated as the biological father of the child.

DEFAULT - FATHER FAILED TO APPEAR: The alleged father failed to appear after being served for either a support conference, hearing, or genetic test and a default paternity order was entered by the court.

ADJUDICATION BY COURT PROCEEDING: The alleged father was determined to be the biological father of the child through a court proceeding.

OUT OF STATE: Paternity was established in another state, "Out of state only".

2023 Population Estimate: 166,053

Class of County: 4th

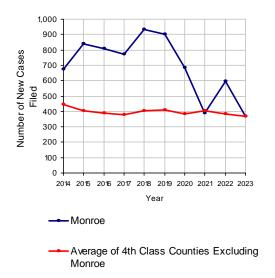
No. of Common Pleas Court Judgeships: 7



2023 Custody/Partial Custody/Visitation	No. of Petitions	
Cases Pending 1/1/2023	121 ^(R)	
New Cases Filed in 2023	368	
Cases Available for Processing	489	
Processed By:		
Judge	1	0.2%
Non-Judicial Officer	468	99.8%
Administrative Review/Purge	0	
Other	0	
Cases Processed	469	100.0%
Cases Pending 12/31/2023	20	

(R) - Revised

Custody/Partial Custody/Visitation New Cases Filed, 2014-2023



Clearance Rate, 2014-2023

180%
160%
140%
120%
100%
80%
2014 2015 2016 2017 2018 2019 2020 2021 2022 2023
Year

Note: Clearance Rate = Cases Processed / New Cases Filed

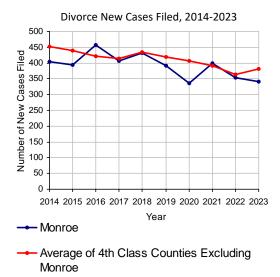
2023 Population estimate: 166,053

Class of County: 4th

No. of Common Pleas Court Judgeships: 7



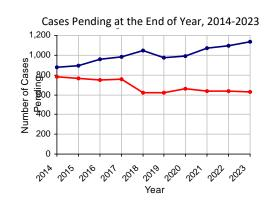
2023 Divorce	No. of Petitions	
Cases Pending 1/1/2023	1,098	
New Cases Filed in 2023	342	
Cases Available for Processing	1,440	
Processed By:		
Contested Before a Judge	8	2.7%
Contested Before a Non-Judicial Officer	41	13.6%
Uncontested	246	81.7%
Administrative Review/Purge	0	
Other	6	2.0%
Cases Processed	301	100.0%
Cases Pending 12/31/2023	1,139	



Last Modified: October 18, 2024



Note: Clearance Rate = Cases Processed / New Cases Filed



2023 Population estimate: 166,053

Class of County: 4th

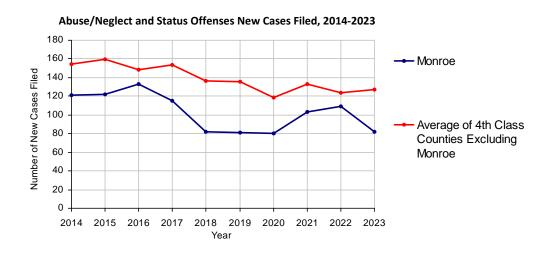
No. of Common Pleas Court Judgeships: 7



2023 Juvenile Dependency - Petitions Pending Adjudication

	Abuse/ Neglect	Status Offenses	Total
Cases Pending 1/1/2023	6	2	8
New Petitions Filed in 2023	79	3	82
Other	6	0	6
Total Petitions Available for Processing	91	5	96
Processed by:			
Adjudicated Dependent			
Judge	78	5	83
Juvenile Court Hearing Officer	0	0	0
Adjudicated NOT Dependent			
Judge	5	0	5
Juvenile Court Hearing Officer	0	0	0
Withdrawn/Dismissed/Inactive	6	0	6
Other	0	0	0
Total Petitions Processed	89	5	94
Cases Pending 12/31/2023	2	0	2

Data provided by CPCMS

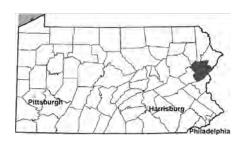


Last Modified: August 16, 2024 Page 9

2023 Population estimate: 166,053

Class of County: 4th

No. of Common Pleas Court Judgeships: 7



2023 Juvenile Dependency - Adjudicated Dependent Inventory

	Abuse/ Neglect		Status Offenses	;	Total	
Cases Pending 1/1/2023	163		2		165	
New Adjudicated Dependent Cases	78		5		83	
Other	3		0		3	
Total Adjudicated Dependent Cases	244		7		251	
Court Supervision Terminated:						
Family Reunification	50	48.5%	0		50	48.1%
Adoption	10	9.7%	0		10	9.6%
Placement with a Relative/Guardian	30	29.1%	0		30	28.8%
Aged Out	12	11.7%	1	100.0%	13	12.5%
Other Permanency Outcomes*	1	1.0%	0		1	1.0%
Other**	0		0		0	
Total Adjudicated Dependent Cases Terminated	103	100.0%	1	100.0%	104	100.0%
Cases Pending 12/31/2023	141		6		147	

Data provided by CPCMS

Page 10

^{*} Other Permanency Outcomes include: adjudicated delinquent, death due to natural causes, emancipation, permanent living arrangement, and parent has come forward.

^{**} Other includes cases where court supervision is terminated due to transfer out of jurisdiction, withdrawal and administrative closure.

2023 Population estimate: 166,053

Class of County: 4th

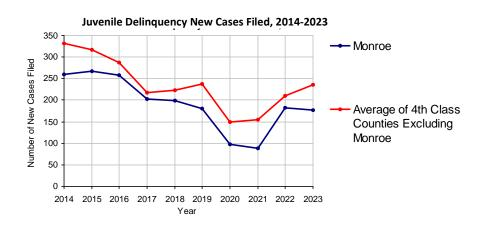
No. of Common Pleas Court Judgeships: 7



2023 Juvenile Delinquency - Cases Pending Disposition

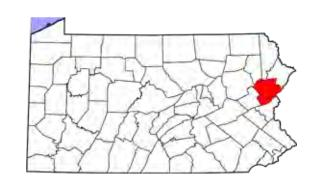
Begin Pending	91
New Cases	176
Consent Decree Revoked	3
Informal Adjustment Program Revoked	0
Alternative Program Revoked	0
Warrant Returned	9
Other	27
Total Cases Available for Disposition	306
Warrant Issued	18
Disposed by:	
Adjudicated Delinquent by a Judge	124
Adjudicated Delinquent by a Juvenile	
Court Hearing Officer	18
Consent Decree Entered	37
Informal Adjustment Program Entered	0
Warned and Counseled (Pre-Petition)	0
Dismissed/Withdrawn/Transferred	37
Transferred to Criminal Court	0
Other	8
Total Cases Disposed	224
End Pending	64
Data and Malla ODOMO	

Data provided by CPCMS



2023 Population: 166,053 Class of County: 4th

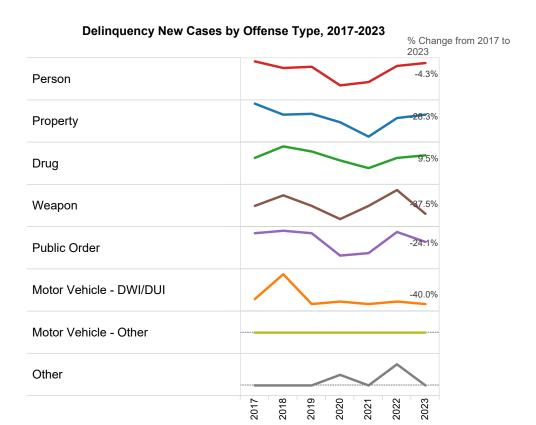
No. of Common Pleas Judgeships: 7



2023 Delinquency - New Cases by Offense Type

Case Type	Felony	Misdemeanor	Summary	Total	
Person	29	61	0	90	51.1%
Property	20	13	0	33	18.8%
Drug	0	23	0	23	13.1%
Weapon	0	5	0	5	2.8%
Public Order	5	15	2	22	12.5%
Motor Vehicle - DWI/DUI	0	3	0	3	1.7%
Motor Vehicle - Other	0	0	0	0	0.0%
Other	0	0	0	0	0.0%
Total	54	120	2	176	100.0%
	30.7%	68.2%	6 1.1%	100.0%	

Data provided by CPCMS



Last Modified: August 16, 2024

Page 12

2023 Population estimate: 166,053

Class of County: 4th

No. of Common Pleas Court Judgeships: 7



2023 Juvenile Delinquency - Formal Dispositions

Begin Pending	141
Adjudicated Delinquent by a Judge	124
Adjudicated Delinquent by a Juvenile	
Court Hearing Officer	18
Warrant Returned	2
Other	1
Total Adjudicated Delinquent Cases	286
Warrant Issued	1
Court Supervision Terminated:	
Conditions Satisfied	88
Compelling Reasons	7
Reached Age 21	5
Transferred to Another Juvenile Court	0
Other	3
Total Adjudicated Delinquent Cases	
Terminated	103
End Pending	182
(D) D. ' I	

(R) - Revised

Data provided by CPCMS

2023 Population estimate: 166,053

Class of County: 4th

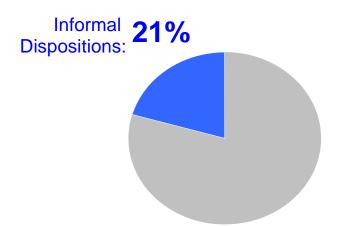
No. of Common Pleas Court Judgeships: 7



2023 Juvenile Delinquency - Informal Dispositions

2020 davenine Denniquency	
Pending Consent Decrees	21
Pending Informal Adjustments	0
New Consent Decrees	37
New Informal Adjustments	0
Warrant Returned	1
Other	1
Cases Informally Disposed	60
Warrant Issued	0
Terminated by:	
Consent Decree Completed	29
Informal Adjustment Completed	0
Consent Decree Revoked	3
Informal Adjustment Program Revoked	0
Other	1
Total Informally Disposed Cases Terminated	33
End Pending	27
(D) Payingd	

(R) - Revised Data provided by CPCMS



Delinquency Cases are disposed either formally, at a proceeding held before a judge or hearing officer, or informally without a proceeding. Informal dispositions include informal adjustments supervised by a juvenile probation officer; consent decrees agreed upon with the District Attorney after a petition is filed; or other prepetition process by the juvenile probation department.

2023 Population estimate: 166,053

Class of County: 4th

No. of Common Pleas Court Judgeships: 7



2023 Accounts	No. of Cases	
Cases Pending 1/1/2023	0	
New Cases Filed in 2023	18	
Cases Available for Processing	18	
Processed By:		
Contested before a Judge	0	
Contested before a Non-Judicial Officer	0	
Uncontested	12	100.0%
Other	0	
Cases Processed	12	100.0%
Cases Pending 12/31/2023	6	

Accounts New Cases Filed, 2014-2023 70 → Monroe 60 Number of New Cases Filed 50 40 Average of 4th Class Counties Excluding 30 Monroe 20 10 2014 2015 2016 2017 2018 2019 2020 2021 2022 Year

2023 Population estimate: 166,053

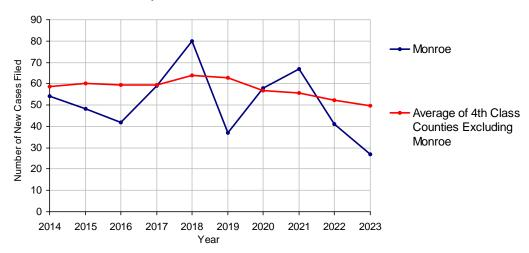
Class of County: 4th

No. of Common Pleas Court Judgeships: 7



2023 Adoptions	No. of Cases		
Cases Pending 1/1/2023		11	
New Cases Filed in 2023		27	
Cases Available for Processing		38	
Processed By:			
Contested before a Judge	Granted	0	
	Denied	0	
Uncontested	Granted	29	93.5%
	Denied	0	
Other		2	6.5%
Cases Processed		31	100.0%
Cases Pending 12/31/2023		7	

Adoptions New Cases Filed, 2014-2023



2023 Population estimate: 166,053

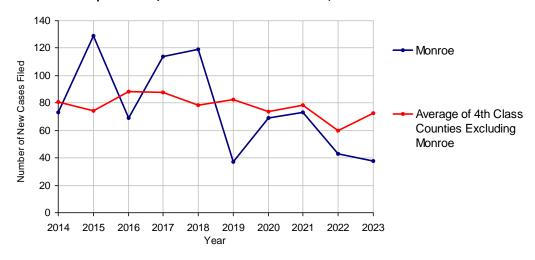
Class of County: 4th

No. of Common Pleas Court Judgeships: 7



2023 Relinquishments/Terminations	No. of Cases	
Cases Pending 1/1/2023	12	
New Cases Filed in 2023	38	
Cases Available for Processing 5		
Processed By:		
Contested before a Judge	24	63.2%
Uncontested	11	28.9%
Other	3	7.9%
Cases Processed	38	100.0%
Cases Pending 12/31/2023	12	

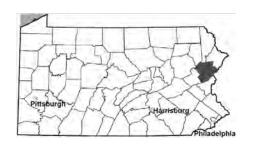
Relinquishments/Terminations New Cases Filed, 2014-2023



2023 Population estimate: 166,053

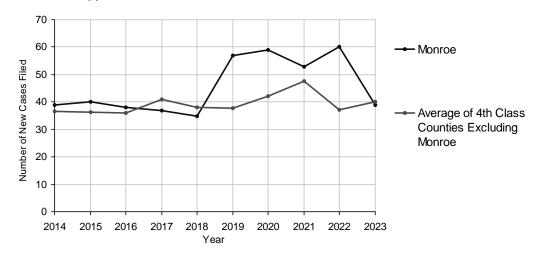
Class of County: 4th

No. of Common Pleas Court Judgeships: 7



2023 Appointment of Guardians	No. of Cases	
Cases Pending 1/1/2023	3	
New Cases Filed in 2023	39	
Cases Available for Processing	42	
Processed By:		
Contested before a Judge	0	
Uncontested	35	94.6%
Other	2	5.4%
Cases Processed	37	100.0%
Cases Pending 12/31/2023	5	

Appointment of Guardians New Cases Filed, 2014-2023



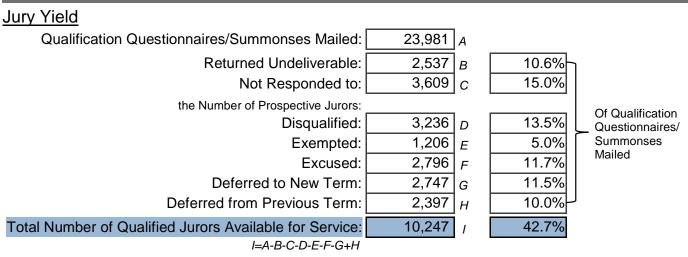
2023 Population estimate: 166,053

Class of County: 4th

No. of Common Pleas Court Judgeships: 7



2023 Jury Yield and Utilization



Jury Utilization

the Number of Jurors:

Reporting for Service:	4,539
Told Not to Report for Service:	2,494
Sent to Courtroom for Jury Selection (Voir Dire):	3,526
Impaneled or Sworn (jurors/alternates):	954
Removed for Cause/Hardship:	771
Removed by Peremptory Challenge:	910

Number of Jury Trials Started: 40

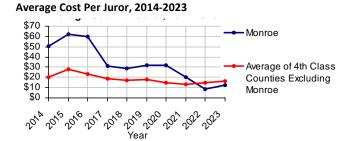
Pool Days: 26
Zero Panel Days 0

Of Jurors Qualified
and Available
Of Jurors Reporting
for Service

(Of Pool Days)

Jury Costs

Total Annual Budget for Juror Operations:	\$290,759.00	J
Average Cost Per Juror:	\$12.12	κ
K=J/A		



Last Modified: October 18, 2024 Page 19

DEPARTMENT OF RESEARCH & STATISTICS

KIM NIEVES, PH.D.
DIRECTOR

ANDREW GINDER, MPA
ASSISTANT DIRECTOR

YAN LIU, M.S.
SENIOR STATISTICAL ANALYST

SASANKA ADIKARI, PH.D DATA SCIENTIST

AMANDA PEREIRA RESEARCH ASSISTANT