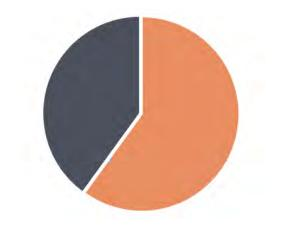
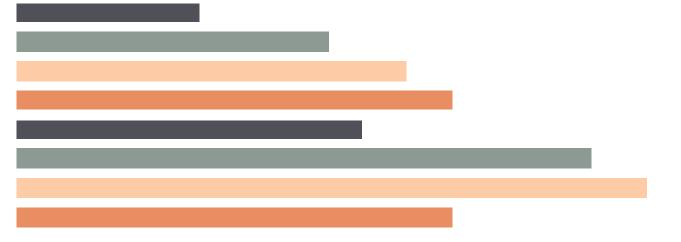


Caseload Statistics for









SUPREME COURT OF PENNSYLVANIA

ANDREA B. TUOMINEN COURT ADMINISTRATOR OF PENNSYLVANIA We are pleased to provide you with a copy of the 2023 County Caseload Display pages. They can also be viewed on the AOPC webpage at <u>www.pacourts.us</u> in the *News & Statistics* section under *Research & Statistics*.

Should you have any questions or comments, please do not hesitate to contact me at 717.231.3300.

Sincerely,

Sasanka Adikari, Ph.D. Data Scientist Department of Research and Statistics

Table of Contents

| CPCMS Criminal | Page 1 |
|---|---------|
| CPCMS Criminal - New Cases by Case Type | Page 2 |
| Civil | Page 3 |
| Civil - Docketed Cases Listed by Case Type | Page 4 |
| Protection From Abuse | Page 5 |
| Spousal & Child Support and Paternity | Page 6 |
| Custody/Partial Custody/Visitation | Page 7 |
| Divorce | Page 8 |
| Juvenile Dependency - Active Dependent Inventory | Page 9 |
| Juvenile Dependency - Adjudicated Dependent Inventory | Page 10 |
| Juvenile Delinquency - Cases Pending Disposition | Page 11 |
| Juvenile Delinquency - New Cases by Case Type | Page 12 |
| Juvenile Delinquency - Formal Dispositions | Page 13 |
| Juvenile Delinquency - Informal Dispositions | Page 14 |
| Accounts | Page 15 |
| Adoptions | Page 16 |
| Relinquishments/Terminations | Page 17 |
| Appointment of Guardians | Page 18 |
| Jury Yield and Utilization | Page 19 |

2023 Population estimate: 61,247 Class of County: 6th No. of Common Pleas Court Judgeships: 2

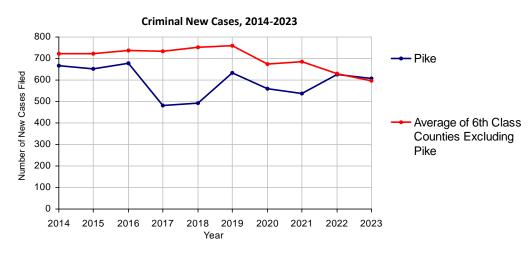


| 2023 Criminal | No. of Cases | |
|--------------------------------|-----------------|--------|
| Cases Pending 1/1/2023 | 320 | |
| New Cases Filed in 2023 | 609 | |
| Reopened Cases | 61 | |
| Cases Available for Processing | 990 | |
| Processed by: | | |
| Withdrawn/Dismissed | 25 | 3.9% |
| Diversionary Disposition* | 116 | 18.3% |
| Guilty Plea | 428 | 67.5% |
| Non-Jury Trial | 6 | 0.9% |
| Jury Trial | 9 | 1.4% |
| Inactive | 50 | 7.9% |
| Other | 0 | |
| Total Cases Processed | 634 | 100.0% |
| Cases Pending 12/31/2023 | 356 | |
| Cases Awaiting Sentencing | 71 | |

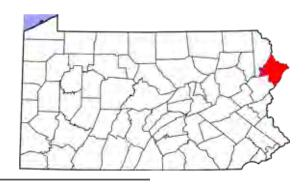
| Age of Pend as of 12/3 | • | es |
|---------------------------|-----|--------|
| 0-60 Days | 86 | 24.2% |
| 61-120 Days | 71 | 19.9% |
| 121-180 Days | 50 | 14.0% |
| 181-240 Days | 28 | 7.9% |
| 241-300 Days | 27 | 7.6% |
| 301-360 Days | 17 | 4.8% |
| Over 360 Days | 77 | 21.6% |
| Total | 356 | 100.0% |

Data provided by CPCMS

* Includes other diversionary programs such as Veterans Court.



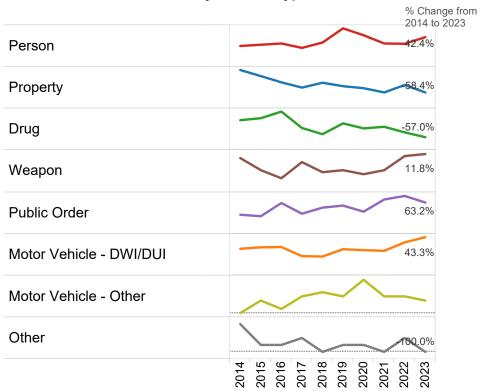
2023 Population: 61,247 Class of County: 6th No. of Common Pleas Judgeships: 2



2023 Criminal - New Cases by Offense Type

| Case Type | Felony | Misdemeanor | Summary | Total | |
|-------------------------|--------|-------------|---------|--------|--------|
| Person | 52 | 42 | 0 | 94 | 15.4% |
| Property | 35 | 44 | 0 | 79 | 13.0% |
| Drug | 20 | 44 | 0 | 64 | 10.5% |
| Weapon | 17 | 2 | 0 | 19 | 3.1% |
| Public Order | 24 | 38 | 0 | 62 | 10.2% |
| Motor Vehicle - DWI/DUI | 12 | 276 | 0 | 288 | 47.3% |
| Motor Vehicle - Other | 0 | 3 | 0 | 3 | 0.5% |
| Other | 0 | 0 | 0 | 0 | 0.0% |
| Total | 160 | 449 | 0 | 609 | 100.0% |
| | 26.3% | 73.7% | 0.0% | 100.0% | |

Data provided by CPCMS

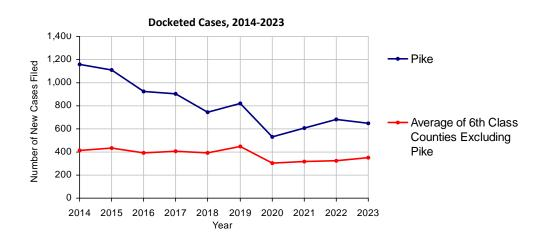


Criminal New Cases by Offense Type, 2014-2023

2023 Population estimate: 61,247 Class of County: 6th No. of Common Pleas Court Judgeships: 2



| 2023 Civil | Civil Action | Other | Total | | | |
|-----------------------------------|---------------------|-------|-------|----------------|---------|--------------------|
| Cases Pending 1/1/2023 | 342 | 599 | 941 | | | |
| Docketed Cases | 352 | 298 | 650 | | | |
| Arbitration Appeals | 1 | 1 | 2 | | _ | |
| Transferred In | 0 | 0 | 0 | Age of Pendir | - | \$S |
| Returned to Active | 0 | 0 | 0 | as of 12/31 | | |
| Cases Available for Processing | 695 | 898 | 1,593 | (Civil Actior | n Only) | |
| - | | | , | 0-6 months | 240 | 50.3% |
| Processed By: | | | | 7-12 months | 119 | <mark>24.9%</mark> |
| Default Judgments | 66 | 44 | 110 | 13-18 months | 59 | 12.4% |
| Cases Decided by Arbitration Boar | d 10 | 1 | 11 | 19-24 months | 20 | 4.2% |
| Dispositive Motions | 0 | 0 | 0 | 25-30 months | 15 | 3.1% |
| Settlements | 6 | 6 | 12 | 31-36 months | 18 | 3.8% |
| Moved to Inactive Status | 0 | 0 | 0 | 37-42 months | 3 | 0.6% |
| Transferred/Withdrawn | 2 | 9 | 11 | 43-48 months | 2 | 0.4% |
| Dismissed/Discontinued | 123 | 68 | 191 | 49-54 months | 0 | |
| Administrative Purge | 0 | 190 | 190 | 55-60 months | 1 | 0.2% |
| Other | 4 | 1 | 5 | 61-66 months | 0 | |
| Jury Trial | 1 | 0 | 1 | 67-72 months | 0 | |
| Non-Jury Trial | 6 | 3 | 9 | Over 72 months | 0 | |
| Total Cases Processed | 218 | 322 | 540 | Total | 477 | 100.0% |
| Cases Pending 12/31/2023 | 477 | 576 | 1,053 | | | |



2023 Population estimate: 61,247 Class of County: 6th No. of Common Pleas Court Judgeships: 2



2023 Civil - Docketed Cases Listed by Case Type

| | | - |
|-----------------------------------|---------|-----------|
| TORT | 54 | 8.3% |
| (does not include mass tort) | | |
| Intentional | 3 | |
| Malicious Prosecution | 0 | |
| Motor Vehicle | 26 | |
| Nuisance | 0 | |
| Premise Liability | 12 | |
| Product Liability | 0 | |
| Slander/Libel/Defamation | 3 | |
| Other | 10 | |
| MASS TORT | 0 | |
| Asbestos | 0 | |
| Tobacco | 0 | |
| Toxic Tort - DES | 0 | |
| Toxic Tort - Implant | 0 | |
| Toxic Waste | 0 | |
| Other | 0 | |
| PROFESSIONAL LIABILITY | 0 | |
| Dental | 0 | |
| Legal | 0 | |
| Medical Malpractice | 0 | |
| Other | 0 | |
| CONTRACT | 297 | 45.7% |
| (does not include judgments) | 201 | |
| Buyer Plaintiff | 6 | |
| Debt Collection: Credit Card | 195 | |
| Debt Collection: Other | 70 | |
| Employment Dispute:Discrimination | 1 | |
| Employment Dispute: Other | 1 | |
| Other | 24 | |
| Of the Docketed Cases: | | |
| Pro Se Filings: 15 2.3% | Class / | Action Su |
| | | |

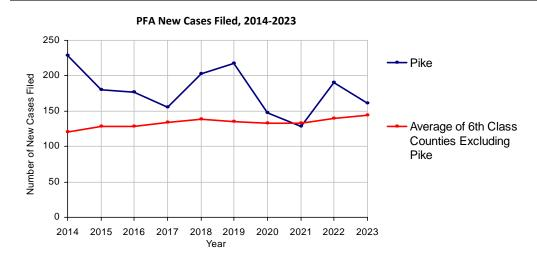
| REAL PROPERTY | 221 | 34.0% |
|-----------------------------|------------|--------|
| Ejectment* | 19 | |
| Eminent Domain/Condem | nation* 1 | |
| Ground Rent | 0 | |
| Landlord/Tenant Dispute | 1 | |
| Mortgage Foreclosure: | | |
| Residential* | 143 | |
| Commercial* | 20 | |
| Partition of Real Property* | 4 | |
| Quiet Title* | 31 | |
| Other* | 2 | |
| CIVIL APPEALS | 38 | 5.8% |
| - Administrative Agenc | ies | |
| Board of Assessment* | 0 | |
| Board of Elections* | 0 | |
| Dept. of Transportation* | 25 | |
| Zoning Board* | 4 | |
| Statutory Appeal - Other* | 0 | |
| Other* | 9 | |
| MISCELLANEOUS | 40 | 6.2% |
| Common Law/ | | |
| Statutory Arbitration* | 1 | |
| Declaratory Judgment* | 5 | |
| Mandamus* | 0 | |
| Non-Domestic Relations | | |
| Restraining Order* | 0 | |
| Quo Warranto* | 0 | |
| Replevin* | 8 | |
| Other* | 26 | |
| TOTAL DOCKETED CAS | ES: 650 | 100.0% |
| 0 MD | J Appeals: | 8 1.2% |

*Civil Other

2023 Population estimate: 61,247 Class of County: 6th No. of Common Pleas Court Judgeships: 2



| 2023 Protection From Abuse | No. of Petitions | |
|--|---------------------|--------|
| Cases Pending 1/1/2023 | 35 | |
| New Cases Filed in 2023 | 161 | |
| Of these, Petitions Requesting Temporary Orders: 161 (100.0%) Temporary Orders DENIED: 70 (43.5%), Temporary Orders GRANTED: 91 (56.5%) | | |
| Cases Available for Processing | 196 | |
| Processed By: | | |
| Temporary Order DENIED After Ex Parte Hearing and No Evidentiary Hearing Scheduled | 47 | 29.9% |
| Temporary Order DISMISSED After Evidentiary Hearing and No Final Order Entered | 1 | 0.6% |
| Final Order DENIED After Evidentiary Hearing Before a Judge or a Judicial Officer | 6 | 3.8% |
| Final Order GRANTED After Evidentiary Hearing Before a Judge or a Judicial Officer | 34 | 21.7% |
| Plaintiff Did Not Appear For Evidentiary Hearing | 21 | 13.4% |
| Final Order by STIPULATION OR AGREEMENT Between the Parties | 16 | 10.2% |
| Petition WITHDRAWN by Plaintiff | 32 | 20.4% |
| TRANSFERRED to Another Jurisdiction | 0 | |
| Other | 0 | |
| Cases Processed | 157 | 100.0% |
| Cases Pending 12/31/2023 | 39 | |



Note. The average of 6th class counties for 2023 excludes Tioga County due to unavailable data.

2023 Population estimate: 61,247 Class of County: 6th No. of Common Pleas Court Judgeships: 2

| 2023 Spousal & Child Support | No. of Petitions | 6 |
|--------------------------------|---------------------|--------|
| Cases Pending 1/1/2023 | 73 | |
| New Cases Filed in 2023 | 469 | |
| Dockets Transferred In (+) | 16 | |
| Dockets Transferred Out (-) | 5 | |
| Cases Available for Processing | 553 | |
| Processed By: | | |
| Judge | 24 | 4.9% |
| Intake Officer | 466 | 95.1% |
| Hearing Officer | 0 | |
| Other | 0 | |
| Cases Processed | 490 | 100.0% |
| Cases Pending 12/31/2023 | 63 | |
| Data provided by DACSES | | |

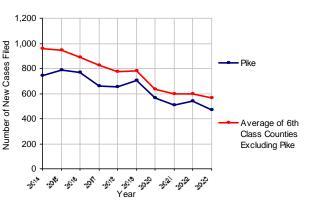
Data provided by PACSES

| 2023 Paternity | No. of Cases | |
|------------------------------------|-----------------|--------|
| Acknowledgements Filed: | | |
| Non-Domestic Relations Section | 20 | 64.5% |
| During Conference | 7 | 22.6% |
| Non-Stipulated (post genetic test) | 0 | |
| Pre-Trial Conference | 4 | 12.9% |
| Total | 31 | 100.0% |
| Established: | | |
| Stipulated by Genetic Tests | 6 | 9.7% |
| Default - Father Failed to Appear | 0 | |
| Adjudication by Court Proceeding | 0 | |
| Out of State | 56 | 90.3% |
| Total | 62 | 100.0% |
| | | |

Data provided by PACSES

Pittsburgh Pittsburgh

Spousal & Child Support New Cases, 2014-2023



DEFINITIONS:

ACKNOWLEDGEMENTS FILED:

NON-DOMESTIC RELATIONS SECTION: The voluntary Acknowledgement of Paternity by the alleged father. DURING CONFERENCE: The alleged father signed the Acknowledgement of Paternity-Waiver of Trial (PE-010) at the initial child support conference.

NON-STIPULATED (POST GENETIC TEST): The alleged father signed the Acknowledgement of Paternity-Waiver of Trial after genetic tests were conducted and resulted in the alleged father being determined to be the biological father. PRE-TRIAL CONFERENCE: The alleged father signed the Acknowledgement of Paternity-Waiver of Trial at the pre-trial conference.

ESTABLISHED:

STIPULATED BY GENETIC TESTS: The alleged father requested genetic tests and signed a stipulation that if the test results had a 99% or higher probability of paternity then the alleged father would be stipulated as the biological father of the child.

DEFAULT - FATHER FAILED TO APPEAR: The alleged father failed to appear after being served for either a support conference, hearing, or genetic test and a default paternity order was entered by the court.

ADJUDICATION BY COURT PROCEEDING: The alleged father was determined to be the biological father of the child through a court proceeding.

OUT OF STATE: Paternity was established in another state, "Out of state only".

2023 Population Estimate: 61,247 Class of County: 6th No. of Common Pleas Court Judgeships: 2



| 2023 Custody/Partial Custody/Visitation | No. of Petitions | |
|---|---------------------|--------|
| Cases Pending 1/1/2023 | 33 | |
| New Cases Filed in 2023 | 108 | |
| Cases Available for Processing | 141 | |
| Processed By: | | |
| Judge | 31 | 41.3% |
| Non-Judicial Officer | 44 | 58.7% |
| Administrative Review/Purge | 0 | |
| Other | 0 | |
| Cases Processed | 75 | 100.0% |
| Cases Pending 12/31/2023 | 66 | |

180% 160% 140% 120% 80% 60% 40% 20%

Clearance Rate, 2014-2023

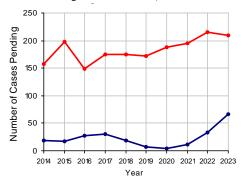
Note: Clearance Rate = Cases Processed / New Cases Filed

2014 2015 2016 2017 2018 2019 2020 2021 2022 2023

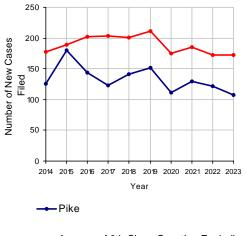
Year

Cases Pending at the End of Year, 2014-2023

0%

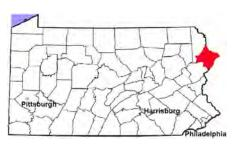


Custody/Partial Custody/Visitation New Cases Filed, 2014-2023

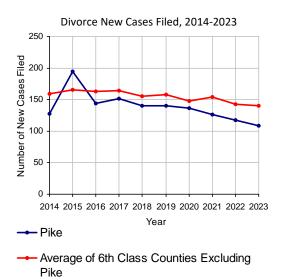


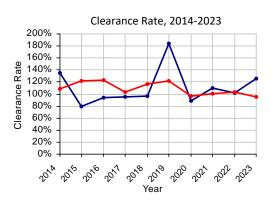
 Average of 6th Class Counties Excluding Pike

2023 Population estimate: 61,247 Class of County: 6th No. of Common Pleas Court Judgeships: 2

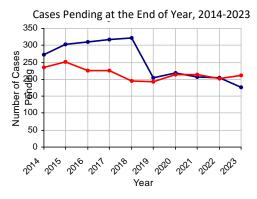


| 2023 Divorce | No. of Petitions | |
|---|---------------------|--------|
| Cases Pending 1/1/2023 | 205 | |
| New Cases Filed in 2023 | 108 | |
| Cases Available for Processing | 313 | |
| Processed By: | | |
| Contested Before a Judge | 0 | |
| Contested Before a Non-Judicial Officer | 25 | 18.4% |
| Uncontested | 111 | 81.6% |
| Administrative Review/Purge | 0 | |
| Other | 0 | |
| Cases Processed | 136 | 100.0% |
| Cases Pending 12/31/2023 | 177 | |





Note: Clearance Rate = Cases Processed / New Cases Filed



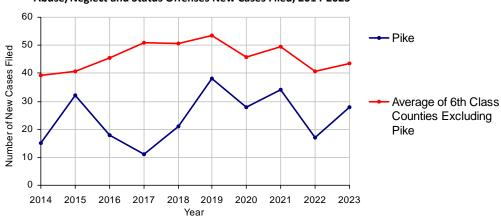
2023 Population estimate: 61,247 Class of County: 6th No. of Common Pleas Court Judgeships: 2



2023 Juvenile Dependency - Petitions Pending Adjudication

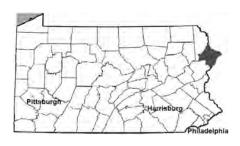
| | Abuse/ Neglect | Status Offenses | Total |
|--|-------------------|--------------------|-------|
| Cases Pending 1/1/2023 | 0 | 1 | 1 |
| New Petitions Filed in 2023 | 27 | 1 | 28 |
| Other | 7 | 0 | 7 |
| Total Petitions Available for Processing | 34 | 2 | 36 |
| Processed by: | | | |
| Adjudicated Dependent | | | |
| Judge | 28 | 2 | 30 |
| Juvenile Court Hearing Officer | 0 | 0 | 0 |
| Adjudicated NOT Dependent | | | |
| Judge | 0 | 0 | 0 |
| Juvenile Court Hearing Officer | 0 | 0 | 0 |
| Withdrawn/Dismissed/Inactive | 1 | 0 | 1 |
| Other | 2 | 0 | 2 |
| Total Petitions Processed | 31 | 2 | 33 |
| Cases Pending 12/31/2023 | 3 | 0 | 3 |

Data provided by CPCMS



Abuse/Neglect and Status Offenses New Cases Filed, 2014-2023

2023 Population estimate: 61,247 Class of County: 6th No. of Common Pleas Court Judgeships: 2



2023 Juvenile Dependency - Adjudicated Dependent Inventory

| | Abuse/ Neglect | | Status Offenses | ; | Total | |
|---|-------------------|--------|--------------------|--------|-------|--------|
| Cases Pending 1/1/2023 | 37 | | 4 | | 41 | |
| New Adjudicated Dependent Cases | 28 | | 2 | | 30 | |
| Other | 2 | | 0 | | 2 | |
| Total Adjudicated Dependent Cases | 67 | | 6 | | 73 | |
| Court Supervision Terminated: | | | | | | |
| Family Reunification | 2 | 16.7% | 0 | | 2 | 12.5% |
| Adoption | 6 | 50.0% | 0 | | 6 | 37.5% |
| Placement with a Relative/Guardian | 0 | | 1 | 25.0% | 1 | 6.3% |
| Aged Out | 3 | 25.0% | 2 | 50.0% | 5 | 31.3% |
| Other Permanency Outcomes* | 1 | 8.3% | 1 | 25.0% | 2 | 12.5% |
| Other** | 0 | | 0 | | 0 | |
| Total Adjudicated Dependent Cases Terminated | 12 | 100.0% | 4 | 100.0% | 16 | 100.0% |
| Cases Pending 12/31/2023 | 55 | | 2 | | 57 | |

Data provided by CPCMS

* Other Permanency Outcomes include: adjudicated delinquent, death due to natural causes, emancipation, permanent living arrangement, and parent has come forward.

** Other includes cases where court supervision is terminated due to transfer out of jurisdiction, withdrawal and administrative closure.

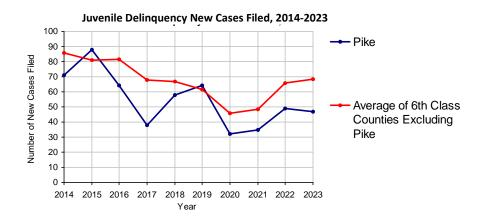
2023 Population estimate: 61,247 Class of County: 6th No. of Common Pleas Court Judgeships: 2



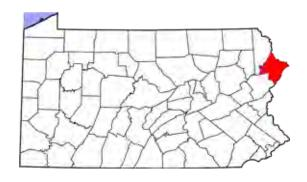
2023 Juvenile Delinquency - Cases Pending Disposition

| Begin Pending | 24 |
|---------------------------------------|----|
| New Cases | 47 |
| Consent Decree Revoked | 0 |
| Informal Adjustment Program Revoked | 0 |
| Alternative Program Revoked | 0 |
| Warrant Returned | 0 |
| Other | 5 |
| Total Cases Available for Disposition | 76 |
| Warrant Issued | 1 |
| Disposed by: | |
| Adjudicated Delinquent by a Judge | 34 |
| Adjudicated Delinquent by a Juvenile | |
| Court Hearing Officer | 0 |
| Consent Decree Entered | 12 |
| Informal Adjustment Program Entered | 1 |
| Warned and Counseled (Pre-Petition) | 0 |
| Dismissed/Withdrawn/Transferred | 2 |
| Transferred to Criminal Court | 1 |
| Other | 4 |
| Total Cases Disposed | 54 |
| End Pending | 21 |

Data provided by CPCMS



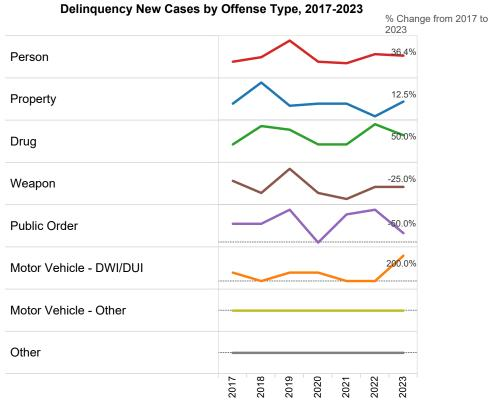
2023 Population: 61,247 Class of County: 6th No. of Common Pleas Judgeships: 2



2023 Delinquency - New Cases by Offense Type

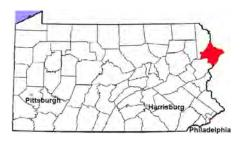
| Case Type | Felony | Misdemeanor | Summary | Total | |
|-------------------------|--------|-------------|---------|--------|--------|
| Person | 4 | 11 | 0 | 15 | 31.9% |
| Property | 3 | 6 | 0 | 9 | 19.1% |
| Drug | 3 | 12 | 0 | 15 | 31.9% |
| Weapon | 0 | 3 | 0 | 3 | 6.4% |
| Public Order | 0 | 2 | 0 | 2 | 4.3% |
| Motor Vehicle - DWI/DUI | 0 | 3 | 0 | 3 | 6.4% |
| Motor Vehicle - Other | 0 | 0 | 0 | 0 | 0.0% |
| Other | 0 | 0 | 0 | 0 | 0.0% |
| Total | 10 | 37 | 0 | 47 | 100.0% |
| | 21.3% | 78.7% | 0.0% | 100.0% | |

Data provided by CPCMS





2023 Population estimate: 61,247 Class of County: 6th No. of Common Pleas Court Judgeships: 2

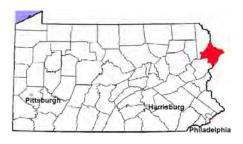


2023 Juvenile Delinquency - Formal Dispositions

| Begin Pending | 86 |
|---------------------------------------|-----|
| Adjudicated Delinquent by a Judge | 34 |
| Adjudicated Delinquent by a Juvenile | |
| Court Hearing Officer | 0 |
| Warrant Returned | 1 |
| Other | 3 |
| Total Adjudicated Delinquent Cases | 124 |
| Warrant Issued | 1 |
| Court Supervision Terminated: | |
| Conditions Satisfied | 10 |
| Compelling Reasons | 0 |
| Reached Age 21 | 9 |
| Transferred to Another Juvenile Court | 0 |
| Other | 4 |
| Total Adjudicated Delinquent Cases | |
| Terminated | 23 |
| End Pending | 100 |
| 5 | |

(R) - Revised Data provided by CPCMS

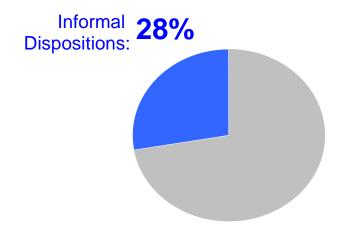
2023 Population estimate: 61,247 Class of County: 6th No. of Common Pleas Court Judgeships: 2



2023 Juvenile Delinquency - Informal Dispositions

| Pending Consent Decrees | 59 |
|--|----|
| Pending Informal Adjustments | 1 |
| New Consent Decrees | 12 |
| New Informal Adjustments | 1 |
| Warrant Returned | 0 |
| Other | 15 |
| Cases Informally Disposed | 88 |
| Warrant Issued | 0 |
| Terminated by: | |
| Consent Decree Completed | 0 |
| Informal Adjustment Completed | 2 |
| Consent Decree Revoked | 0 |
| Informal Adjustment Program Revoked | 0 |
| Other | 2 |
| Total Informally Disposed Cases Terminated | 4 |
| End Pending | 84 |

(R) - Revised Data provided by CPCMS

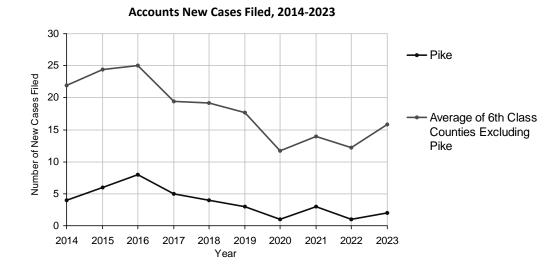


Delinquency Cases are disposed either formally, at a proceeding held before a judge or hearing officer, or informally without a proceeding. Informal dispositions include informal adjustments supervised by a juvenile probation officer; consent decrees agreed upon with the District Attorney after a petition is filed; or other prepetition process by the juvenile probation department.

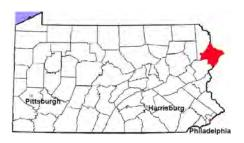
2023 Population estimate: 61,247 Class of County: 6th No. of Common Pleas Court Judgeships: 2



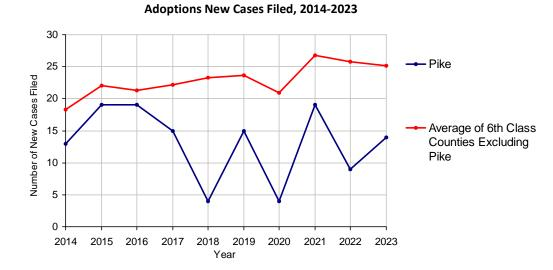
| 2023 Accounts | No. of Cases | |
|---|-----------------|--------|
| Cases Pending 1/1/2023 | 6 | |
| New Cases Filed in 2023 | 2 | |
| Cases Available for Processing | 8 | |
| Processed By: | | |
| Contested before a Judge | 0 | |
| Contested before a Non-Judicial Officer | 0 | |
| Uncontested | 0 | |
| Other | 7 | 100.0% |
| Cases Processed | 7 | 100.0% |
| Cases Pending 12/31/2023 | 1 | |



2023 Population estimate: 61,247 Class of County: 6th No. of Common Pleas Court Judgeships: 2



| 2023 Adoptions | | No. of Cases | |
|--------------------------------|---------|-----------------|--------|
| Cases Pending 1/1/2023 | | 5 | |
| New Cases Filed in 2023 | | 14 | |
| Cases Available for Processing | | 19 | |
| Processed By: | | | |
| Contested before a Judge | Granted | 0 | |
| | Denied | 0 | |
| Uncontested | Granted | 13 | 92.9% |
| | Denied | 0 | |
| Other | | 1 | 7.1% |
| Cases Processed | | 14 | 100.0% |
| Cases Pending 12/31/2023 | | 5 | |

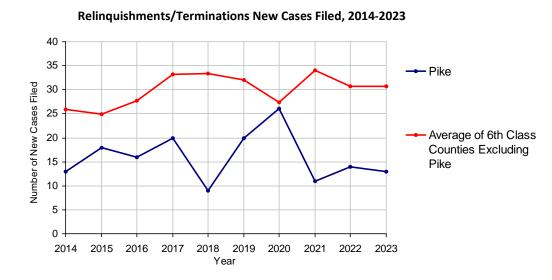


Last Modified: October 1, 2024

2023 Population estimate: 61,247 Class of County: 6th No. of Common Pleas Court Judgeships: 2



| 2023 Relinquishments/Terminations | No. of Cases | |
|-----------------------------------|-----------------|--------|
| Cases Pending 1/1/2023 | 64 | |
| New Cases Filed in 2023 | 13 | |
| Cases Available for Processing | 77 | |
| Processed By: | | |
| Contested before a Judge | 2 | 2.8% |
| Uncontested | 5 | 7.0% |
| Other | 64 | 90.1% |
| Cases Processed | 71 | 100.0% |
| Cases Pending 12/31/2023 | 6 | |

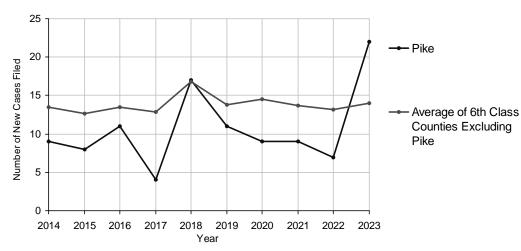


Last Modified: October 1, 2024

2023 Population estimate: 61,247 Class of County: 6th No. of Common Pleas Court Judgeships: 2



| 2023 Appointment of Guardians | No. of Cases | |
|--------------------------------|-----------------|--------|
| Cases Pending 1/1/2023 | 10 | |
| New Cases Filed in 2023 | 22 | |
| Cases Available for Processing | 32 | |
| Processed By: | | |
| Contested before a Judge | 1 | 3.4% |
| Uncontested | 9 | 31.0% |
| Other | 19 | 65.5% |
| Cases Processed | 29 | 100.0% |
| Cases Pending 12/31/2023 | 3 | |

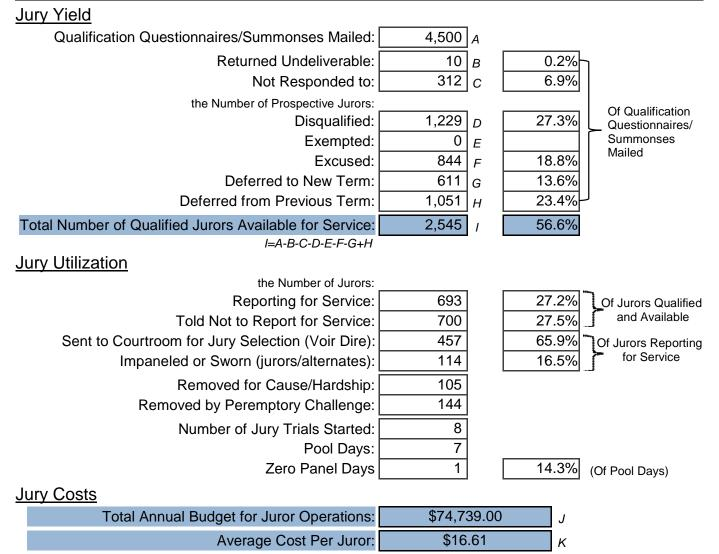


Appointment of Guardians New Cases Filed, 2014-2023

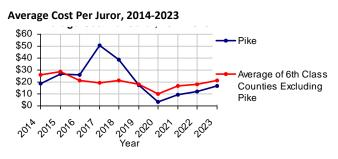
2023 Population estimate: 61,247 Class of County: 6th No. of Common Pleas Court Judgeships: 2



2023 Jury Yield and Utilization







DEPARTMENT OF RESEARCH & STATISTICS

KIM NIEVES, PH.D. DIRECTOR

ANDREW GINDER, MPA ASSISTANT DIRECTOR

YAN LIU, M.S. SENIOR STATISTICAL ANALYST

SASANKA ADIKARI, PH.D DATA SCIENTIST

AMANDA PEREIRA RESEARCH ASSISTANT